

PM 05.01

Absolute Pressure Gauges

Compact Design With Capsule Element • Model 516.11 With Bourdon Tube • Model 516.12

Pressure Gauges

Service intended

Measurement of absolute pressure excluding the effect of barometric pressure variation. Suitable for all clean and dry gaseous media that will not attack copper alloy and aluminium parts.

Design

Small compact design, varied possibility for installation, WIKA trade pattern DT-GM 87 10 226 Variable pressure entry

Nominal size

80 mm

Accuracy class per EN 837-3 /6 1.6

Scale ranges per EN 837-3/5Model 516.11: 0 ... 16 to 0 ... 1000 mbar absolute pressure Model 516.12: 0 ... 1.6 to 0 ... 16 bar absolute pressure.

Working pressure

Steady: full scale value Fluctuating: 0.9 x full scale value

Overpressure safety

Model 516.11: 1 bar absolute (atmospheric pressure) with all scale ranges Model 516.12: full scale value

Operating temperature

Ambient: -20 ... +60 °C Medium: +70 °C maximum

Temperature error

Additional error when temperature of the pressure element deviates from +20 °C Rising temperature: +0.3%/10 K of true scale value Falling temperature: -0.3%/10 K of true scale value

Degree of protection

IP 66 per EN 60 529 / IEC 529

Standard features

Pressure connection (exposed to pressure medium) Threaded entry per EN 837-1 /7.3 G 1/8 female

Pressure element (exposed to pressure medium)

Model 516.11: Material Cu-alloy Model 516.12: Material stainless steel The pressure element is evacuated and constitutes pressure datum

Movement (exposed to pressure medium)

Material: Cu-alloy

Dial (exposed to pressure medium) White aluminium with black lettering

Pointer (exposed to pressure medium) Black aluminium pointer



Zero adjustment

Adjusting provisions at case back (model 516.11)

Case (exposed to pressure medium) Black aluminium. Case retains process pressure

Window (exposed to pressure medium) Instrument glass

Sealing rings (exposed to pressure medium) NBR (Buna rubber)

Bezel ring Black aluminium

Gauge mounting

Requires mounting by means of rigid tailpipes, optionally threaded studs at case back. Panel mounting or surface mounting rings optionally available

Optional extras

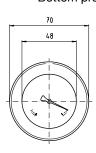
Other pressure connection Mounting studs with bracket Panel mounting ring Surface mounting ring Male thread pressure entry Pressure entry with miniature flange DN 10/16 to DIN 28 403 Radial pressure entry other than bottom

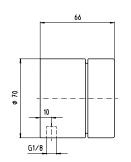
Operating principle

- The case machined from solid aluminium bar retaines the system pressure, whereas the pressure element of either the capsule or the bourdon tube type constitutes the zero pressure datum.
- The particularly shaped capsule fully collapses to provide over-pressure safety independent of the scale range.
- Any pressure applied is measured against the sealed pres sure datum to exclude the effect of ambient pressure variation.

Dimensions

Standard version Bottom pressure entry

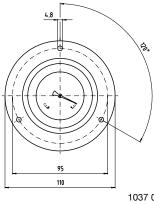


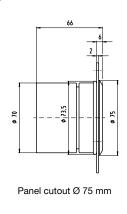


1035 193

Optional extras

3-hole panel mounting ring

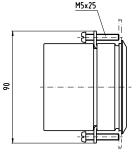




1037 056

Narrow panel mounting bezel with fixing clamp







Weight [kg]	
Typ 516.11	Тур 516.12
0.48	0.55

Standard pressure entry with parallel thread and seating to EN 837-3 / 7.3.

Ordering information

State:

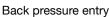
Model / Nominal size / Scale range / Size and location of connection / Optional extras required

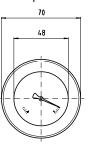
Specifications and dimensions given in this leaflet represent the state of engineering at the time of printing. Modifications may take place and materials specified may be replaced by others without prior notice.

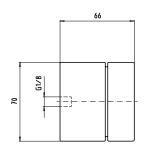


WIKA Alexander Wiegand GmbH & Co. KG

Alexander-Wiegand-Straße · 63911 Klingenberg / Germany Phone: (+49) 93 72 / 132-0 · Fax: (+49) 93 72 / 132-406 http://www.wika.de · E-mail: info@wika.de

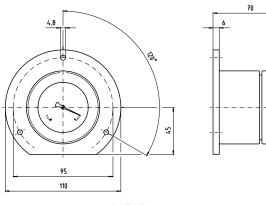






1035 207

Surface mounting flange



1037 048

Miniature flange connection DN 10/16 DIN 28 403 Bottom entry

Back entry

