UHP Flow-Through-Gauge Diaphragm Pressure Gauge, Nominal Size 2" Model 432.25 (FTG)

WIKA Data Sheet PM 04.12

Applications

- Suitable for gaseous, liquid and corrosive media, also in a corrosive environment, for demanding high purity applications.
- Semiconductor and flat panel industry
- Gas distribution systems
- Medical gases
- Hook-up-application



UHP Flow-Through-Gauge, Model 432.25.2" (FTG)

Special Features

- No dead volume in the pressure gauge
- Low internal volume for reducing particle generation and entrapment
- Helium leak tested, leak rate ≤ 10⁻⁹ mbar · l/s
- Electropolished internals and case, internal surface finish Ra ≤ 0,25 µm
- All high purity connections available

Description

Nominal size

2"

Accuracy class

Grade B according to ASME B40.1 accuracy higher on request

Scale ranges

-1 ... 4 bar / -30 inHg ... 60 psi -1 ... 9 bar / -30 inHg ... 130 psi

Operating temperature

Ambient: -10 ... + 60 °C Medium: +60 °C maximum

Pressure connection

All UHP connections available

Pressure element

Inconel

Dial

White aluminium, with black/red lettering, dual pressure scale (bar/psi)

Pointer

Black aluminium

Case

Material: stainless steel 316L, electropolished

Window

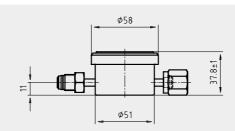
One piece polycarbonate screw-on

WIKA Data Sheet PM 04.12 · 09/2006

Page 1 of 2



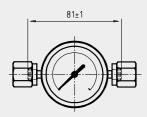
Dimensions in mm



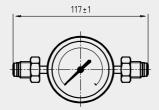
Process connection



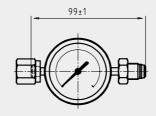
O.D. tube Order code: W4W4



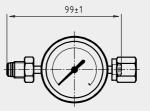
1/4" Face seal swivel female Order code: F4F4



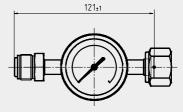
1/4" Face seal swivel male Order code: M4M4



1/4" Face seal swivel female/ Face seal swivel male Order code: F4M4



1/4" Face seal swivel male / Face seal swivel female Order code: M4F4

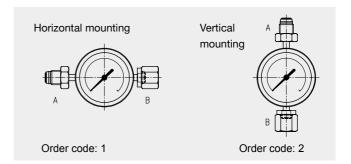


 $\frac{1}{2}$ " Face seal swivel male / Face seal swivel female Order code: M8F8

Order code for scale ranges

Scale ranges	Order code
-1 4 bar / -30 inHg 60 psi	S3B
-1 9 bar / -30 inHg 130 psi	S4B

Mounting position



Order code

Model	Process connection	Scale range	Mounting position
FTG		-] -

Modifications may take place and materials specified may be replaced by others without prior notice. Specifications and dimensions given in this leaflet represent the state of engineering at the time of printing.

Page 2 of 2

WIKA Data Sheet PM 04.12 · 09/2006



WIKA Alexander Wiegand GmbH & Co. KG

Alexander-Wiegand-Straße 30 63911 Klingenberg/Germany Phone (+49) 93 72/132-0

Fax (+49) 93 72/132-406 E-Mail info@wika.de

www.wika.de